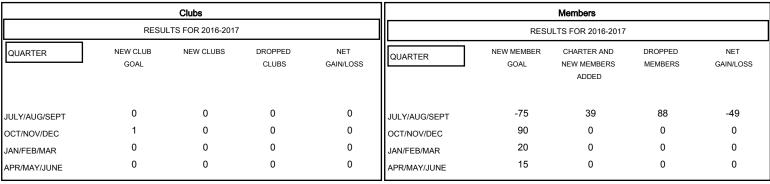


MONTHLY MEMBERSHIP PROGRESS REPORT

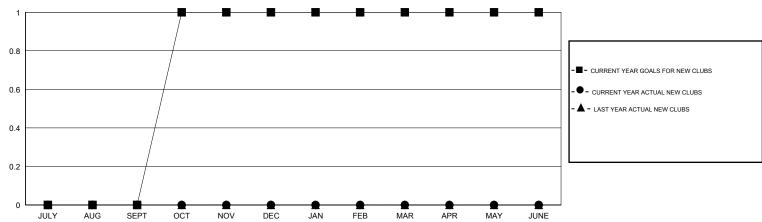
District 2 X1

Results as of: 8/31/2016

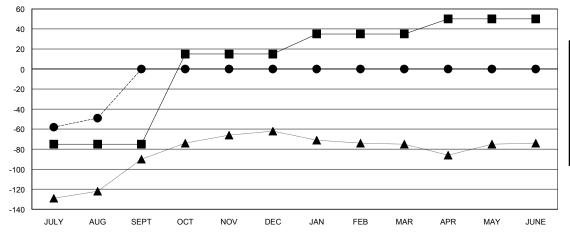
GMT: HAL GRIFFIN LOCATION TEXAS GMT CA 1



GOALS AND ACTUAL NEW CLUBS CUMULATIVE



GOALS AND ACTUAL MEMBERS CUMULATIVE



-■-	CURRENT YEAR GOALS FOR NEW
MEMA	EDS

- CURRENT YEAR ACTUAL MEMBERS

- ▲ - LAST YEAR ACTUAL MEMBERS

DROPPED CLUBS: 0	
DROPPED MEMBERS	
DECEASED	3
CLUB CANCELLED	0
OTHER	85
TOTAL	88

14 CLUBS OF 61 ADDED 1 OR MORE NEW MEMBERS	GENDER DISTRIBU MALE FEMALE	TION 1,195 (67.29%) 581 (32.71%)	
CLICK HERE FOR HEALTH ASSESSMENT DATA	FAMILY UNIT MEMBERS HEAD OF HOUSEHOLD		324 156

HEAD OF HOUSEHOLD NON-HEAD OF HOUSEHOLD

168